

# TEST REPORT

То:	PARTICLE INDUSTRIES, INC	To:	-
Attn:	Eric	Attn:	-
Address: 1400 Tennessee St, #4 San Francisco, CA 94107		Address:	-
Fax:		Fax:	-
E-mail:		E-mail:	-
Folder No.:	BVCZ16	FE001ETHS-B	
Factory Name: Location: Product:	ABO ELECTRONIC Block B3, Haocheng Industrial Park, Hexiu V EL	Vest Rd, Heping Vill ECTRON	
Model No.:		U260	
Additional Model No.:			
Bankhuk		Sample No:	HK160129/015
· · · · · · · · · · · · · · · · · · ·	л н н ( \ 🕥	Date of Receipt:	November 26, 2015
F 15 10 61 81 41 4		Test Date(s):	December 01, 2015 to January 15, 2016
0.12.04.15	Laglas	Test Requested:	Industry Canada Interference Causing Equipment Standard ICES-003 Issue 5
2 ************************************		Test Method:	ANSI C63.4 – 2009
The results o	given in this report are related to the tested s	pecimen of the des	scribed electrical apparatus.

CONCLUSION: The submitted sample was found to COMPLY with requirement of Industry Canada ICES-003.

Assistant Manager, EMC Department

leih Lor

Name: Law Man Kit Date: February 04, 2016

BUREAU VERITAS HONG KONG LIMITED – Kowloon Bay Office 1/F Pacific Trade Centre, 2 Kai Hing Road, Kowloon Bay, Kowloon,HONG KONG Tel: +852 2331 0888 Fax: +852 2331 0889 www.cps.bureauveritas.com



Equipment Under Test:		
Product	:	ELECTRON
Model No.	:	U260
Power Supply	:	USB: 5Vd.c. /
		3.7Vd.c. ("Rechargeable battery" x 1) /
		Computer: 117Va.c., 60Hz
Data Cable	:	0.5m shielded USB cable
Power Line Cable	:	
Accessory Device	:	
Highest operating Frequency		1900MHz

#### **Description of Adaptor**

Adaptor	:	
Model	:	
Input	:	
Input power line cable	:	
Output	:	
Output power line cable	:	

# **Additional Product Name:**

---

**Additional Model No.:** 

Additional Model Information:

--

#### **Description of Test modes:**

Charging mode GPRS 850MHz link mode GRPS 1900MHz link mode Band V 850MHz link mode Band II 1900MHz link mode

# **Report Revision & Sample Re-submit History:**

Remark: -

For the test results, the EUT had been tested with all conditions. The worst case was showed in test report.. The measurement instrumentation uncertainty would be taking into consideration on each of the test result



# TEST REPORT No.: (5216)033-0357(A) Test Result Summary

EMISSION TEST							
Test requirement: ICES-003 Issue 5	Test requirement: ICES-003 Issue 5						
Test Condition	Test Method	Test	Result				
rest Condition	Test Method	Pass	Failed				
Conducted Emission Test,	ANSI C63.4	$\boxtimes$					
0.15MHz to 30MHz							
Radiated Emission Test,	ANSI C63.4	$\boxtimes$					
30MHz to 1GHz							



# TEST REPORT No.: (5216)033-0357(A) DESCRIPTION OF SUPPORT UNITS

The EUT has been tested as an independent unit together with other necessary accessories or support units. The following support units or accessories were used to form a representative test configuration during the tests.

NO.	PRODUCT	BRAND	MODEL NO.	SERIAL NO.	FCC ID
1	NOTEBOOK	DELL	PP20L	FG034A02	CE & FCC DoC Approved
2	MOUSE	DELL	MOA8BO	H0T00H92	CE & FCC DoC Approved
3	PRINTER	HP	HP officejet 6500 (SNPRC-0801-02)	TH062130RV	CE & FCC DoC Approved

NO.	SIGNAL CABLE DESCRIPTION OF THE ABOVE SUPPORT UNITS
1	DC Cable, Non-shielded, with core, 2m
2	DC Cable, Non-shielded, without core, 1.8m
3	USB Cable, Shielded, without core, 1.5m
4	USB Cable, Shielded, without core, 1.5m

**NOTE:** All power cords of the above support units are non-shielded (1.8m).



# TEST REPORT No.: (5216)033-0357(A) Test Laboratory & Test Instruments List

Radiated and Conducted emissions measurements are investigated and taken pursuant to the procedures of ANSI C63.4 – 2009. An Open Area Test Site (IC OATS Registration No. 7450B-1) is set up for investigation and located at:

# BUREAU VERITAS HONG KONG LIMITED, EMC CENTRE

No. 2106-2107, 21/F., Westin Centre, 26 Hung To Road, Kwun Tong, Kowloon, Hong Kong

#### **Test Instrument List**

Radiated Emission					
EQUIPMENT	MANUFACTURER	MODEL NO.	SERIAL NO.	CALIBRATION DUE	
EMI TEST RECEIVER	R&S	ESCI	100379	03-FEB-2016	
SIGNAL ANALYZER 40GHZ	ROHDE & SCHWARZ	FSV 40	100977	29-JUN-2016	
SPECTRUM ANALYZER	R&S	R3127	111000909	26-APR-2016	
LOOP ANTENNA	ETS LINDGREN	6502	00102266	05-NOV-2016	
BILOG ANTENNA	SCHAFFNER	CBL6112D	25229	02-FEB-2016	
HORN ANTENNA	SCHWARZBECK	BBHA9120D	9120D-692	25-DEC-2016	
WIDEBAND HORN ANTENNA 18 TO 40GHZ	STEATITE	QWH-SL-18-40-K-SG	12688	02-SEP-2016	
OPEN AREA TEST SITE	BVCPS	N/A	N/A	18-JUN-2016	
ANECHOIC CHAMBER	ALBATROSS	M-CDC	80374004499B	12-FEB-2016	
COAXIAL CABLE	HUBER + SUHNER	RG214	N/A	04-OCT-2016	
HIGH FREQUENCY RF CABLE	ROHDE & SCHWARZ	N/A	N/A	03-NOV-2016	

#### **Conducted Emission**

EQUIPMENT	MANUFACTURER	MODEL NO.	SERIAL NO.	CALIBRATION DUE
EMI TEST RECEIVER	R&S	ESCS30	830986/030	20-MAR-2016
LISN	R&S	ENV216	100024	15-SEP-2016

#### **Measurement Uncertainty**

MEASUREMENT	FREQUENCY	UNCERTAINTY
Conducted emissions	9kHz to 30MHz	2.9dB
	9kHz to 30MHz	4.2dB
Radiated emissions	30MHz to 1GHz	5.0dB
	1GHz to 18GHz	4.9dB

Remarks: -

N/A: Not Applicable or Not Available



# TEST REPORT No.: (5216)033-0357(A) Test Results

# Conducted Emissions (150kHz to 30MHz)

Test Requirement:	ICES-003 issue 5
Test Method:	ANSI C63.4
Test Limits:	Class B, table 2
Test Date(s):	2016-01-04
Temperature:	25.0 °C
Humidity:	67.0 %
Mode of Operation:	Charging mode
Tested Voltage:	Computer: 117Va.c., 60Hz

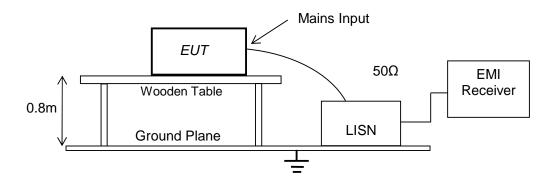
# Test Method:

Conducted emissions measurements are investigated and also taken pursuant to the procedures of ANSI C63.4 – 2009. The EUT was setup as described in the procedures, and both lines were measured.

Initial measurements were performed in peak and average detection modes on the live and neutral line, any emissions recorded within 30dB of the relevant limit lines were re-measured using quasi-peak and average detection on the live and neutral lines with the worst case recorded in the table of results.

Location: No. 603, 6/F., Westin Centre, 26 Hung To Road, Kwun Tong, Kowloon, Hong Kong

# Test Setup: Shielding Room



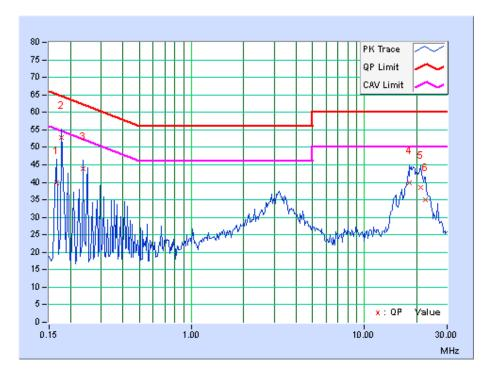


### TEST REPORT No.: (5216)033-0357(A) Measurement Data: Live

#### Test Result of (Charging mode): PASS

#### **Results and limit lines for Conducted Emission:**

Limits for Conducted Emission Test, please refer to limit lines (Quasi-Peak and Average) in the following diagram.



BUREAU VERITAS HONG KONG LIMITED – Kowloon Bay Office 1/F Pacific Trade Centre, 2 Kai Hing Road, Kowloon Bay, Kowloon,HONG KONG Tel: +852 2331 0888 Fax: +852 2331 0889 www.cps.bureauveritas.com

This report is intended for your exclusive use. Any copying or replication of this report to or for any other person or entity, or use of our name or trademark, is permitted only with our prior written permission. Our report is limited to the test samples identified herein. The results set forth in this report are not necessarily indicative or representative of the statistical quality or characteristical quality or the statistical quality or the statistical quality or the statistical quality or the other thirty days from receipt of this report to request additional testing of the samples or to notify us of any errors or nomissions relating to our report, provided, however, such notice shall be in writing and shall specifically address the issue you wish to raise. A failure to raise such issue within the prescribed time shall constitute your unqualified acceptance of the completeness of this report, the tests conducted and the correctness of the report contents.



#### **Results and limit lines for Conducted Emission:**

Limits for Conducted Emission Test, please refer to limit lines (Quasi-Peak and Average) in the following tables.

Frequency (MHz)	Quasi Peak (dBµV)	Bandwidth (kHz)	Line	Margin (dB)	Limit (dBµV)
0.16562	39.94	9.000	L1	-25.24	65.18
0.17734	52.78	9.000	L1	-11.83	64.61
0.23594	44.01	9.000	L1	-18.23	62.24
18.26953	39.91	9.000	L1	-20.09	60
21.03125	38.48	9.000	L1	-21.52	60
22.52344	34.95	9.000	L1	-25.05	60

Frequency (MHz)	Average (dBµV)	Bandwidth (kHz)	Line	Margin (dB)	Limit (dBµV)
0.16562	15.91	9.000	L1	-39.27	55.18
0.17734	37.42	9.000	L1	-17.19	54.61
0.23594	27.46	9.000	L1	-24.78	52.24
18.26953	33.32	9.000	L1	-16.68	50
21.03125	33.24	9.000	L1	-16.76	50
22.52344	29.77	9.000	L1	-20.23	50

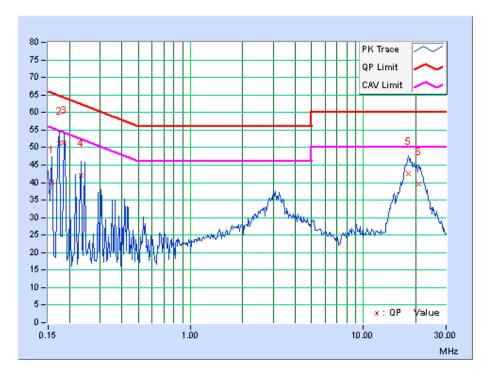


#### TEST REPORT No.: (5216)033-0357(A) Measurement Data: Neutral

#### Test Result of (Charging mode): PASS

#### **Results and limit lines for Conducted Emission:**

Limits for Conducted Emission Test, please refer to limit lines (Quasi-Peak and Average) in the following diagram.



BUREAU VERITAS HONG KONG LIMITED – Kowloon Bay Office 1/F Pacific Trade Centre, 2 Kai Hing Road, Kowloon Bay, Kowloon,HONG KONG Tel: +852 2331 0888 Fax: +852 2331 0889 www.cps.bureauveritas.com

This report is intended for your exclusive use. Any copying or replication of this report to or for any other person or entity, or use of our name or trademark, is permitted only with our prior written permission. Our report is limited to the test samples identified herein. The results set forth in this report are not necessarily indicative or representative of the statistical quality or characteristical quality or the statistical quality or the statistical quality or the statistical quality or characteristics of the lot from which a test sample was taken or any similar or identical product unless specifically and expressly noted. Our report includes all of the tests requested by you and the results thereof. You shall have thirty days from receipt of this report to request additional testing of the samples or to notify us of any errors or omissions relating to our report, provided, however, such notice shall be in writing and shall specifically address the issue you wish to raise. A failure to raise such issue within the prescribed time shall constitute your unqualified acceptance of the completeness of this report, the tests conducted and the correctness of the report contents.



#### **Results and limit lines for Conducted Emission:**

Limits for Conducted Emission Test, please refer to limit lines (Quasi-Peak and Average) in the following tables.

Frequency (MHz)	Quasi Peak (dBµV)	Bandwidth (kHz)	Line	Margin (dB)	Limit (dBµV)
0.15781	40.26	9.000	N	-25.32	65.58
0.17344	51.08	9.000	N	-13.71	64.79
0.18516	51.53	9.000	N	-12.72	64.25
0.23203	42.00	9.000	N	-20.38	62.38
18.09375	42.57	9.000	N	-17.43	60
20.85938	39.52	9.000	N	-20.48	60

Frequency (MHz)	Average (dBµV)	Bandwidth (kHz)	Line	Margin (dB)	Limit (dBµV)
0.15781	13.34	9.000	N	-42.24	55.58
0.17344	32.45	9.000	N	-22.34	54.79
0.18516	34.48	9.000	N	-19.77	54.25
0.23203	22.24	9.000	N	-30.14	52.38
18.09375	34.04	9.000	N	-15.96	50
20.85938	34.74	9.000	N	-15.26	50



# Radiated Emissions (30MHz to 1GHz)

Test Requirement:	ICES-003 issue 5
Test Method:	ANSI C63.4
Test Limits:	Class B, table 5
Test Date(s):	2016-01-15
Temperature:	25.0 °C
Humidity:	51.0 %
Mode of Operation:	Band II 1900MHz link mode
Tested Voltage:	3.7Vd.c. ("Rechargeable battery" x 1)

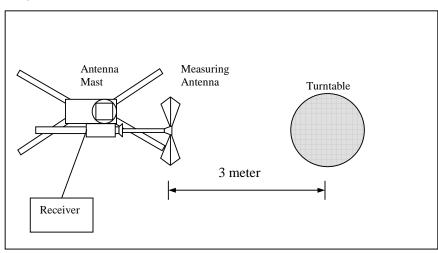
# **Test Method:**

Radiated emissions measurements are investigated and taken pursuant to the procedures of ANSI C63.4 - 2009.

The equipment under test (EUT) was placed on a non-conductive turntable with dimensions of 1.5m x 1m and 0.8m high above the ground. 3m from the EUT, a broadband antenna mounting on the mast received the signal strength. During the test, each emission was maximized by: having the EUT continuously working, investigated all operating modes, rotated about all 3 axis (X, Y & Z) and considered typical configuration to obtain worst position, manipulating interconnecting cables, For battery operated equipment, the equipment tests shall be perform using new battery. The turntable was rotated to maximize the emission level. The antenna was then moving along the mast from 1m up to 4m until no more higher value was found. Both horizontal and vertical polarization of the antenna were placed and investigated.

Location: The Roof, Westin Centre, 26 Hung To Road, Kwun Tong, Kowloon, Hong Kong

#### Test Setup: Open Area Test Site



BUREAU VERITAS HONG KONG LIMITED – Kowloon Bay Office 1/F Pacific Trade Centre, 2 Kai Hing Road, Kowloon Bay, Kowloon,HONG KONG Tel: +852 2331 0888 Fax: +852 2331 0889 www.cps.bureauveritas.com



### TEST REPORT No.: (5216)033-0357(A) Limits for Radiated Emission: ICES-003 Table 5 – Class B Radiated Limits below 1 GHz

Eroqueney Benge	Limits		
Frequency Range [MHz]	[dBµV/m @ 3m]		
	Quasi-Peak		
30-88	40.0		
88-216	43.5		
216-960	46.0		
960-1000	54.0		

#### **Measurement Data**

#### Test Result of (Band II 1900MHz link mode): PASS

#### **Detection mode: Quasi-Peak**

Frequency (MHz)	Polarity (H/V)	Field Strength at 3m (dBμV/m)	Limit at 3m (dBµV/m)	Margin (dB)
31.410	Н	15.06	40.00	-24.94
242.28	Н	31.92	46.00	-14.08
256.33	Н	42.94	46.00	-3.06
418.00	Н	28.61	46.00	-17.39
425.03	Н	30.85	46.00	-15.15
479.86	Н	26.28	46.00	-19.72

Frequency (MHz)	Polarity (H/V)	Field Strength at 3m (dBμV/m)	Limit at 3m (dBµV/m)	Margin (dB)
35.62	V	14.41	40.00	-25.59
107.32	V	15.34	43.50	-28.16
239.46	V	19.04	46.00	-26.96
256.33	V	30.83	46.00	-15.17
425.03	V	20.89	46.00	-25.11
558.58	V	25.01	46.00	-20.99

Note: Field Strength includes Antenna Factor and Cable Loss.

BUREAU VERITAS HONG KONG LIMITED – Kowloon Bay Office 1/F Pacific Trade Centre, 2 Kai Hing Road, Kowloon Bay, Kowloon,HONG KONG Tel: +852 2331 0888 Fax: +852 2331 0889 www.cps.bureauveritas.com



#### Measurement Data (1-18GHz)

#### Test Result of (Band II 1900MHz link mode): PASS

#### **Detection mode: Peak**

Frequency (MHz)	Polarity (H/V)	Field Strength at 3m (dBμV/m)	Limit at 3m (dBµV/m)	Margin (dB)
1760.00	Н	38.50	74.00	-35.50
3349.00	Н	43.50	74.00	-30.50
5960.00	Н	47.80	74.00	-26.20
2938.00	V	43.20	74.00	-30.80
4152.00	V	45.30	74.00	-28.70
5782.00	V	46.80	74.00	-27.20

# **Detection mode: Average**

Detterion meder / trolage					
Frequency (MHz)	Polarity (H/V)	Field Strength at 3m (dBμV/m)	Limit at 3m (dBµV/m)	Margin (dB)	
1760.00	Н	26.30	74.00	-27.70	
3349.00	Н	30.90	74.00	-23.10	
5960.00	н	34.60	74.00	-19.40	
2938.00	V	29.60	74.00	-24.40	
4152.00	V	31.70	74.00	-22.30	
5782.00	V	33.20	74.00	-20.80	

Note: Field Strength includes Antenna Factor and Cable Loss.

\*\*\*\*\* End of Report \*\*\*\*\*



# Appendix I

# 1. Labeling requirements for the ICES-003:

The label shall be permanently affixed to the ITE or displayed electronically and its text must be clearly legible. When the dimension of the device is too small or it is otherwise not practical to place the label on the ITE, the label shall be placed in a prominent location in the user manual supplied with the ITE. The user manual may be in an electronic format and must be readily available.

# 2. Industry Canada ICES-003 Compliance Label:

**CAN ICES-3 (\*)/NMB-3(\*)** \* Insert either "A" or "B" but not both to identify the applicable Class of ITE.